Marketing Communication

31/03/2025

BOND

Key Information (Source: Amundi)

Net Asset Value (NAV): 56.22 (USD)
NAV and AUM as of: 31/03/2025
Assets Under Management (AUM):
6,747.77 (million USD)

ISIN code : **LU2469335884**Replication type : **Physical**

Benchmark

100% BLOOMBERG MSCI EURO CORPORATE

ESG SUSTAINABILITY SRI HEDGED

Objective and Investment Policy

The objective of the Sub-Fund is to track the performance of the Bloomberg Barclays MSCI Euro Corporate ESG Sustainability SRI Index and to minimize the tracking error between the net asset value of the Sub-Fund and the performance of the Index. The Sub-Fund aims to achieve a level of tracking error of the Sub-Fund and its index which will not normally exceed 1%.

The Index is a coupons reinvested index: coupons paid by the debt securities comprising the index are included in the performance of the Index.

The Bloomberg Barclays MSCI Euro Corporate ESG Sustainability SRI Index is a bond index representative of investment grade fixed rate corporate bonds denominated in euro that follows the rules of the Bloomberg Barclays Euro Aggregate Corporate Index (the "Framework index") and applies additional sector and ESG criteria for stock selection.

Risk & Reward Profile (SRRI) (Source: Fund Admin)

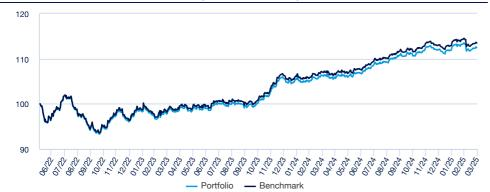


Higher risk, potentially higher rewards

The SRRI represents the risk and return profile as presented in the Key Investor Information Document (KIID). The lowest category does not imply that there is no risk. The SRRI is not guaranteed and may change over time.

Returns (Source: Fund Admin) - Past performance does not predict future returns

Performances from 02/06/2022 to 31/03/2025 (Source: Fund Admin)



Cumulative returns* (Source: Fund Admin)

	YTD	1 month	3 months	1 year	3 years	5 years	Since
Since	31/12/2024	28/02/2025	31/12/2024	28/03/2024	-	-	02/06/2022
Portfolio	0.30%	-0.95%	0.30%	5.65%	-	-	12.41%
Benchmark	0.34%	-0.93%	0.34%	5.87%	-	-	13.46%
Spread	-0.05%	-0.03%	-0.05%	-0.21%	-	-	-1.05%

Calendar year performance* (Source: Fund Admin)

	2024	2023	2022	2021	2020
Portfolio	6.09%	10.06%	-	-	-
Benchmark	6.33%	10.35%	-	-	-
Spread	-0.24%	-0.29%	-	-	-

* Source: Amundi. The above cover complete periods of 12 months for each calendar year. Past performance is no predictor of current and future results and does not guarantee future yield. Any losses or gains do not take into consideration any costs, commissions and fees incurred by the investor in the issue and buyout of the shares (e.g. taxes, brokerage fees or other commissions deducted by the financial intermediary). If performance is calculated in a currency other than the euro, any losses or gains generated can thereby be affected by exchange rate fluctuations (both upward and downward). The discrepancy accounts for the performance difference between the portfolio and the index.

Risk indicators (Source: Fund Admin)

	1 year	3 years	Inception to date *
Portfolio volatility	2.93%	-	4.75%
Benchmark volatility	2.93%	-	4.71%
Ex-post Tracking Error	0.05%	-	0.10%
Sharpe ratio	0.25	-	-0.13

* Volatility is a statistical indicator that measures an asset's variations around its average value. For example, market variations of +/- 1.5% per day correspond to a volatility of 25% per year. The higher the volatility, the higher the risk. The Tracking Error indicator measures the performance's difference between the fund and the benchmark









Portfolio Data (Source: Amundi)

Information (Source: Amundi)

Asset class : Bond Exposure : Eurozone

Holdings: 2869

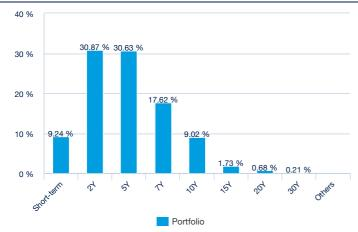
Portfolio Indicators (Source: Fund Admin)

	Portfolio
Modified duration ¹	4.22
Average rating ²	BBB+
Yield To Maturity	3.25%

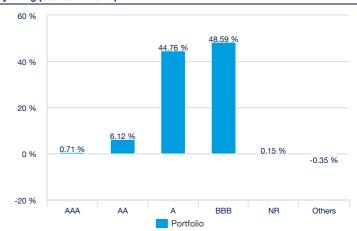
¹ Modified duration (in points) estimates a bond portfolio's percentage price change for 1% change in yield

Portfolio Breakdown (Source: Amundi)

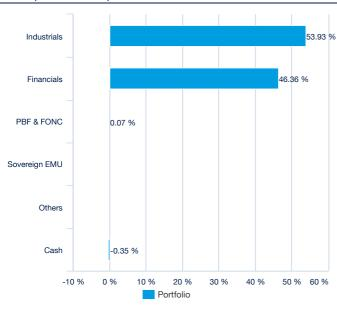
By maturity (Source: Amundi)



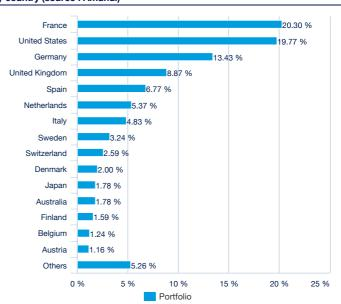
By rating (source : Amundi)



By issuer (Source: Amundi)



By country (source : Amundi)





change in yield
² Based on cash bonds and CDS but excludes other types of derivatives



BOND

Principal characteristics (Source : Amundi)

Fund structure	SICAV under Luxembourg law
UCITS compliant	UCITS
Management Company	Amundi Luxembourg SA
Administrator	CACEIS Bank, Luxembourg Branch
Custodian	CACEIS Bank, Luxembourg Branch
Independent auditor	PRICEWATERHOUSECOOPERS LUXEMBOURG
Share-class inception date	01/06/2022
Date of the first NAV	02/06/2022
Share-class reference currency	USD
Classification	Not applicable
Type of shares	Accumulation
ISIN code	LU2469335884
Minimum investment to the secondary market	1 Share(s)
Frequency of NAV calculation	Daily
Management fees and other administrative or operating costs	0.18%
Minimum recommended investment period	4 years
Fiscal year end	September
ISA and SIPP Eligible	-
Primary Market Maker	SGCIB

Listing data (source : Amundi)

Place	Hours	CCY	Mnemo	Bloomberg Ticker	Bloomberg iNAV	Reuters RIC	Reuters iNAV
Deutsche Börse	-	USD	AHYC	AHYC GY	IAHYC	AHYC.DE	IAHYCINAV.PA

Contact

ETF Sales contact		ETF Capital Markets contact		
France & Luxembourg Germany & Austria Italy Switzerland (German)	+33 (0)1 76 32 65 76 +49 (0) 800 111 1928 +39 02 0065 2965 +41 44 588 99 36	Téléphone +33 (0)1 76 32 19 93 Bloomberg IB Chat Capital Markets Amunc Capital Markets Amunc ETF Market Makers contact		
Switzerland (French) United Kingdom UNITED KINGDOM (Instit) Netherlands Nordic countries	ed Kingdom +44 (0) 20 7 074 9598 TED KINGDOM (Instit) +44 (0) 800 260 5644 erlands +31 20 794 04 79 lic countries +46 8 5348 2271 g Kong +65 64 39 93 50	SG CIB BNP Paribas	+33 (0)1 42 13 38 63 +44 (0) 207 595 1844	
Hong Kong Spain		Amundi ETF 90 bd Pasteur CS 21564 75 730 Paris Cedex 15 - France		

Facilities Agent Amundi (UK) Limited 41 Lothbury - London EC2R 7HF - United Kingdom

Hotline: +33 (0)1 76 32 47 74 info-etf@amundi.com







Index Providers

THE SUB-FUND IS NOT SPONSORED, ENDORSED, SOLD OR PROMOTED BY MSCI INC. ("MSCI"), ANY OF ITS AFFILIATES, ANY OF ITS INFORMATION PROVIDERS OR ANY THIRD PARTY INVOLVED IN, OR RELATED TO, COMPILING OR CREATING ANY MSCI INDEX (COLLECTIVELY, THE "MSCI PARTIES"). THE MSCI INDICES ARE THE EXCLUSIVE PROPERTY OF MSCI AND ARE SERVICE MARKS OF MSCI OR ITS AFFILIATES. THE MSCI INDICES ARE THE EXCLUSIVE PROPERTY OF MSCI AND ARE SERVICE MARKES OF MSCI OR ITS AFFILIATES. THE MSCI INDICES ARE THE EXCLUSIVE PROPERTY OF MSCI AND ARE SERVICE MARKES OF MSCI OR ITS AFFILIATES ARE THE LICENSES OF IMPLIED, TO THE ISSUER OR OWNERS OF THIS SUB-FUND OR ANY OTHER PERSON OR ENTITY REGARDING THE ADVISABILITY OF INVESTING IN SUBFUNDS GENERALLY OR IN THIS PARTICULAR SUB-FUND OR THE ABILITY OF ANY MSCI INDEX TO TRACK CORRESPONDING STOCK MARKET PERFORMANCE. MSCI OR ITS AFFILIATES ARE THE LICENSORS OF CERTAIN TRADEMARKS, SERVICE MARKS AND TRADE NAMES AND OT THE MSCI OR THE MSCI PARTIES HAS ANY OBLIGATION TO TAKE THE NEEDS OF THE AMUNDI, THIS SUB-FUND OR THIS SUB-FUND'S UNITHOLDERS OR ANY OTHER PERSON OR ENTITY INTOCONSIDERATION IN DETERMINING, COMPOSING OR CALCULATING THE MSCI INDICES. NONE OF THE MSCI PARTIES IS RESPONSIBLE FOR OR HAS PARTICIPATED IN DETERMINATION OF THE TIMING OF, PRICES AT, OR QUANTITIES OF THIS SUB-FUND TO BE ISSUED OR IN THE DETERMINATION OR CALCULATION OF THE EQUATION BY OR THE CONSIDERATION INTO WHICH THIS SUB-FUND IS REDEEMABLE. FURTHERMORE, NONE OF THE MSCI PARTIES IS RESPONSIBLE FOR OR HAS PARTICIPATED IN INFORMATION, FOR INCLUSION IN OR FOR USE IN THE CALCULATION OF THE MSCI INDICES FOM SOURCES THAT MSCI CONSIDERS RELIABLE, NONE OF THE MSCI SHALL OBTAIN INFORMATION FOR INCLUSION IN OR FOR USE IN THE CALCULATION OF THE MSCI INDICES FOM SOURCES THAT MSCI CONSIDERS RELIABLE, NONE OF THE MSCI PARTIES WARRANTS OR GUARANTEES THE ORIGINALITY, ACCURACY AND/OR THE COMPLETENESS OF ANY MSCI INDEX OR ANY OTHER PERSON OR ENTITY IN CONNECTION WITH THE MSCI PARTIES HEREBY E

Important information

This document is provided for information purposes only and does not constitute a recommendation, a solicitation, an offer, advice or an invitation to purchase or sell any units or shares of the fund (FCP), collective employee fund (FCPE), SICAV, SICAV sub-fund or SICAV investing primarily in real estate (SPPICAV) (collectively, "the Funds") described herein and should in no case be interpreted as such. This document is not a contract or commitment of any form. Information contained in this document may be altered without notice. The management company accepts no liability whatsoever, whether direct or indirect, that may arise from the use of information contained in this document. The management company can in no way be held responsible for any decision or investment made on the basis of information contained in this document. The information contained in this document is disclosed to you on a confidential basis and shall not be copied, reproduced, modified, translated or distributed without the prior written approval of the management company, to any third person or entity in any country or jurisdiction which would subject the management company or any of the funds, to any registration requirements within these jurisdictions or where it might be considered as unlawful. Not all of the funds are systematically registered in all jurisdictions of all investors. Investment involves risk. The past performances shown in this document, and simulations based on these, do not guarantee future results, nor are they reliable indicators of future performance. The value of an investment in units or shares of the funds may fluctuate according to market conditions and cause the value of an investment to go up or down. As a result, fund investors may lose all or part of the capital originally invested. All potential investors in the funds are advised to ascertain whether such an investment is compatible with the laws to which they are subject and the tax implications of such an investment prior to investing, and to familiaris

This document is designed exclusively for institutional, professional, qualified or sophisticated investors and distributors. It is not meant for the general public or private clients of any jurisdiction or those qualified as "US Persons'. Approved investors in regard to the European Union are those which are defined as "Professional" investors in Directive 2004/39/EC of 21 April 2004 "MiFID" or, as the case may be, as defined under each local legislation and, insofar as the offer in Switzerland is concerned, "qualified investors" as set forth in the federal Law on Collective Investments (LPCC), the Ordinance on collective investments of 22 November 2006 (OPCC) and the FINMA 08/8 Circular regarding the legislation on collective investments of 20 November 2008. This document shall not, under any circumstance, be sent within the European Union to non "Professional" investors as defined by the MFI or under each local legislation, or in Switzerland to those investors which are not defined as "qualified investors" in the applicable law and regulations.

