Amundi MSCI Europe Climate Paris Aligned UCITS ETF Acc

EQUITY

Key Information (Source: Amundi)

Net Asset Value (NAV) : 82.97 (EUR) NAV and AUM as of : 30/06/2025 Assets Under Management (AUM) : 297.27 (million EUR) ISIN code : LU2130768844 Replication type : Physical Benchmark : 100% MSCI EUROPE CLIMATE PARIS ALIGNED FILTERED INDEX

Objective and Investment Policy

The objective of this Sub-Fund is to track the performance of MSCI Europe Climate Paris Aligned Filtered Index (the "Index"), and to minimize the tracking error between the net asset value of the Sub-Fund and the performance of the Index



Marketing Communication

30/06/2025



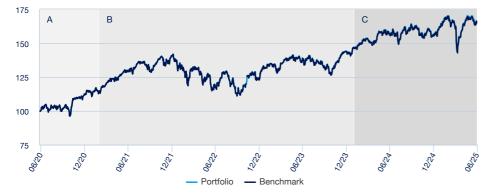
Risk & Reward Profile (SRRI) (Source: Fund Admin)

Lower risk, potentially lower rewards Higher risk, potentially higher rewards

The SRRI represents the risk and return profile as presented in the Key Investor Information Document (KIID). The lowest category does not imply that there is no risk. The SRRI is not guaranteed and may change over time.

Returns (Source: Fund Admin) - Past performance does not predict future returns

Performances from 25/06/2020 to 30/06/2025 (Source : Fund Admin)



A : Until the end of this period, the reference indicator of the Sub-Fund was MSCI EUROPE CLIMATE CHANGE Index.

B : Since the beginning of this period, the reference indicator of the sub-fund is MSCI Europe Climate Change CTB Select Index

C : Since the beginning of this period, the reference indicator of the sub-fund is MSCI EUROPE Climate Paris Aligned Filtered Net EUR Index.

Cumulative returns* (Source: Fund Admin)

Since	YTD 31/12/2024	1 month 30/05/2025	3 months 31/03/2025	1 year 28/06/2024	3 years 30/06/2022	5 years 30/06/2020	Since 25/06/2020
Portfolio	6.06%	-1.54%	3.04%	6.01%	41.49%	65.58%	65.94%
Benchmark	5.90%	-1.55%	2.90%	5.83%	41.15%	64.87%	65.22%
Spread	0.17%	0.01%	0.14%	0.18%	0.34%	0.70%	0.72%

Calendar year performance* (Source: Fund Admin)

	2024	2023	2022	2021	2020
Portfolio	8.42%	17.46%	-12.64%	25.82%	-
Benchmark	8.36%	17.33%	-12.66%	25.69%	-
Spread	0.06%	0.12%	0.01%	0.13%	-

* Source : Amundi. The above cover complete periods of 12 months for each calendar year. **Past performance is no predictor of current and future results and does not guarantee future yield**. Any losses or gains do not take into consideration any costs, commissions and fees incurred by the investor in the issue and buyout of the shares (e.g. taxes, brokerage fees or other commissions deducted by the financial intermediary). If performance is calculated in a currency other than the euro, any losses or gains generated can thereby be affected by exchange rate fluctuations (both upward and downward). The discrepancy accounts for the performance difference between the portfolio and the index.





amundietf.com

This material is solely for the attention of "professional" investors

Risk indicators (Source: Fund Admin)

	1 year 3 years	Inception to date *
Portfolio volatility	14.75% 13.98%	14.59%
Benchmark volatility	14.75% 13.98%	14.60%
Ex-post Tracking Error	0.07% 0.09%	0.12%
Sharpe ratio	0.24 0.69	0.64

* Volatility is a statistical indicator that measures an asset's variations around its average value. For example, market variations of +/-1.5% per day correspond to a volatility of 25% per year. The higher the volatility, the higher the risk. The Tracking Error indicator measures the performance's difference between the fund and the benchmark

Meet the Team



Isabelle Lafargue Head of Index & Multistrategies Management Regional Funds



Senior Portfolio Manager - Index & Multistrategies

Vincent Masson

Jerome Gueguen Co-Portfolio Manager ור

Index Data (Source : Amundi)

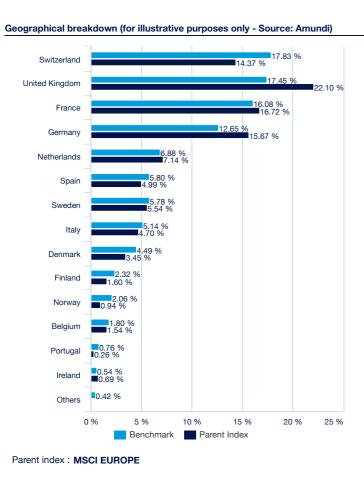
Description of the Index

The Index is an equity index based on the MSCI Europe index ("Parent Index") representative of the large and mid-cap stocks across developed market countries in the European Economic and Monetary Union (the "Parent Index"). The Index is designed to support investors seeking to reduce their exposure to transition and physical climate risks and who wish to pursue opportunities arising from the transition to a lower-carbon economy, while aligning with the minimum standards for EU Paris-Aligned Benchmark (EU PABs) under Regulation (EU) 2016/1011. The Index incorporate the Task Force on Climate-Related Financial Disclosures (TCFD) recommendations and are designed to exceed the minimum standards of the EU Paris-Aligned Benchmark.

Information (Source: Amundi)

Asset class : Equity Exposure : Europe

Holdings : 255

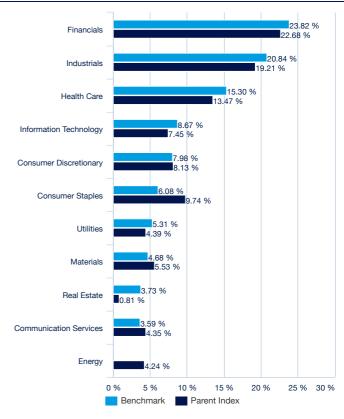


Top 10 benchmark holdings (source : Amundi)

	% of assets (Index)	% assets (Parent index)
ASML HOLDING NV	2.85%	2.52%
SAP SE / XETRA	2.64%	2.52%
SCHNEIDER ELECT SE	2.48%	1.18%
NOVO NORDISK A/S-B	2.05%	1.77%
ROCHE HLDG AG-GENUSS	2.00%	1.84%
NOVARTIS AG-REG	2.00%	1.83%
SIEMENS AG-REG	1.94%	1.59%
ASTRAZENECA GBP	1.93%	1.74%
ABB LTD-REG	1.79%	0.76%
HSBC HOLDING PLC GBP	1.63%	1.71%
Total	21.33%	17.45%

Parent index : MSCI EUROPE

Benchmark Sector breakdown (for illustrative purposes only - Source : Amundi)



Parent index : MSCI EUROPE



Marketing Communicatio 30/06/2025

Socially Responsible Investment (SRI)

The SRI expresses sustainable development objectives in investment decisions by adding Environmental, Social and Governance (ESG) criteria in addition to the traditional financial criteria.

SRI thus aims to balance economic performance and social and environmental impact by financing companies and public entities which contribute to sustainable development whatever their business sector. By influencing the governance and behaviour of stakeholders, SRI promotes a responsible economy.

Evaluation by ESG criteria (Source: Amundi)

	Index	Parent index	ESG criteria
Overall Rating	8.25	7.77	The criteria are extra-financial criteria used to assess the Environmental, Social and Governance practices of companies.
Environment	7.23	6.83	Environmental, Social, and Governance risks and opportunities are posed by large
Social	5.48	5.20	scale trends (e.g. climate change, resource scarcity, demographic shifts) as well as by
Governance	6.63	6.45	the nature of the company's operations.
			Scores are on a 0-10 scale, with 10 being the best.

Parent index : MSCI EUROPE

Carbon footprint

Carbon footprint

Opportunities)

Environmental Opportunities)

This indicator measures the portfolio's carbon emissions in metric tonnes of carbon equivalent (tCO2e) per euro million invested. This is an indicator of the emissions generated by investment in this portfolio.

"E" for Environment (Climate Change, Natural Resources, Pollution & Waste and

"S" for Social (Human Capital, Product Liability, Stakeholder Opposition and Social

"G" for Governance (Corporate Governance and Corporate Behavior)

Source: Raw ESG datas for companies are provided by MSCI

Definition of scopes :

Index

24.40

Parent Index

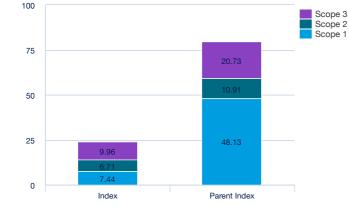
81.48

- Scope 1 : all emissions that arise directly from sources that are owned or controlled by the company.

- Scope 2 : all indirect emissions generated by the purchase or production of electricity, steam or heat.

- Scope 3 : All other indirect emissions, upstream and downstream of the value chain. For reasons of data robustness, Amundi has chosen to use emissions from activities upstream of Scope 3 - Source: Trucost EEI-O model (input/output model extended to the Trucost environment).

Source : The carbon emissions data is supplied by Trucost. It corresponds to companies' annual emissions expressed in tCO2e, which covers the six greenhouse gases defined in the Kyoto protocol whose emissions are converted into global warming potential (GWP) in CO2 equivalent.



Carbon footprint: carbon emissions per euro million invested

Total carbon portfolio footprint (Index/Parent index) :

Parent index : MSCI EUROPE



Principal characteristics (Source : Amundi)

Fund structure	SICAV under Luxembourg law			
UCITS compliant	UCITS			
Management Company	Amundi Luxembourg SA			
Administrator	CACEIS Bank, Luxembourg Branch			
Custodian	CACEIS Bank, Luxembourg Branch			
Independent auditor	PRICEWATERHOUSECOOPERS LUXEMBOURG			
Share-class inception date	25/06/2020			
Date of the first NAV	25/06/2020			
Share-class reference currency	EUR			
Classification	-			
Type of shares	Accumulation			
ISIN code	LU2130768844			
Minimum investment to the secondary market	1 Share(s)			
Frequency of NAV calculation	Daily			
Management fees and other administrative or operating costs	0.15%			
Minimum recommended investment period	5 years			
Fiscal year end	September			
ISA and SIPP Eligible	-			
Primary Market Maker	BNP Paribas			

Listing data (source : Amundi)

Place	Hours	CCY	Mnemo	Bloomberg Ticker	Bloomberg iNAV	Reuters RIC	Reuters iNAV
Nyse Euronext Paris	9:05 - 17:35	EUR	LWCE	LWCE FP	ILWCE	LWCE.PA	ILWCEINAV.PA
London Stock Exchange	-	GBP	EABE	EABE LN	-	EABE.L	-
Deutsche Börse	-	EUR	EABE	EABE GY	LWCEEURINAV=SOLA	EABE.DE	LWCEEUIV
Borsa Italiana	9:00 - 17:30	EUR	LWCE	LWCE IM	ILWCE	LWCE.MI	ILWCEINAV.PA

Contact

ETF Sales contact ETF Capital Markets contact France & Luxembourg +33 (0)1 76 32 65 76 Téléphone +33 (0)1 76 32 19 93 Germany & Austria +49 (0) 800 111 1928 Bloomberg IB Chat Capital Markets Amundi ETF +39 02 0065 2965 Capital Markets Amundi HK ETF Italv Switzerland (German) +41 44 588 99 36 **ETF Market Makers contact** Switzerland (French) +41 22 316 01 51 **BNP** Paribas +33 (0)1 40 14 60 01 United Kingdom +44 (0) 20 7 074 9598 Kepler Cheuvreux +33 (0)1 53 65 35 25 UNITED KINGDOM (Instit) +44 (0) 800 260 5644 Netherlands +31 20 794 04 79 Amundi contact Nordic countries +46 8 5348 2271 Amundi ETF Hong Kong +65 64 39 93 50 90 bd Pasteur Spain +34 914 36 72 45 CS 21564

CS 21564 75 730 Paris Cedex 15 - France Hotline : +33 (0)1 76 32 47 74 info-etf@amundi.com

Facilities Agent Amundi (UK) Limited 41 Lothbury - London EC2R 7HF - United Kingdom



Index Providers

THE SUB-FUND IS NOT SPONSORED, ENDORSED, SOLD OR PROMOTED BY MSCI INC. ('MSCI'), ANY OF ITS AFFILIATES, ANY OF ITS INFORMATION PROVIDERS OR ANY THIRD PARTY INVOLVED IN, OR RELATED TO, COMPILING OR CREATING ANY MSCI INDEX (COLLECTIVELY, THE 'MSCI PARTIES'). THE MSCI INDICES ARE THE EXCLUSIVE PROPERTY OF MSCI AND ARE SERVICE MARKS OF MSCI OR ITS AFFILIATES. THE MSCI INDICES HAVE BEEN LICENSED FOR USE FOR CERTAIN PURPOSES BY AMUNDI. NONE OF THE MSCI PARTIES'). THE MSCI PARTIES'). THE MSCI PARTIES'N. THE MSCI INDICES HAVE BEEN LICENSED FOR USE FOR CERTAIN PURPOSES BY AMUNDI. NONE OF THE MSCI PARTIES MAKES ANY REPRESENTATION OR WARRANTY, EXPRESS OR IMPLIED, TO THE ISSUER OR OWNERS OF THIS SUB-FUND OR ANY OTHER PERSON OR ENTITY REGARDING THE ADVISABILITY OF INVESTING IN SUBFUNDS GENERALLY OR IN THIS PARTICULAR SUB-FUND OR THE ABILITY OF ANY MSCI INDEX TO TRACK CORRESPONDING STOCK MARKET PERFORMANCE. MSCI OR ITS AFFILIATES ARE THE LICENSORS OF CERTAIN TRADEMARKS, SERVICE MARKS AND TADE NAMES AND OT THE MSCI PARTIES IS HERDING CONFOSED AND CALCULATED BY MSCI WITHOUT REGARD TO AMUNDI OR THIS SUB-FUND OR THIS SUB-FUND'S UNITHOLDERS OR ANY OTHER PERSON OR ENTITY INTOCONSIDERATION IN DETERMINING, COMPOSING OR CALCULATING THE MSCI PARTIES IS RESPONSIBLE FOR OR HAS PARTICIPATED IN DETERMINATION OF THE TIMINING, COMPOSING OR CALCULATING THE MSCI PARTIES IS RESPONSIBLE FOR OR HAS PARTICIPATED IN DETERMINATION OF THE TIMINING, COMPOSING OR CALCULATING THE MSCI PARTIES IN THE DETERMINATION OR CALCULATION BY OR THE CONSIDERATION INTO WHICH THIS SUB-FUND AS PARTICIPATED IN DETERMINATION OF THE TIMING OF, PRICES AT, OR QUANTITIES OF THIS SUB-FUND OF DITHE MSCI PARTIES IS RESPONSIBLE FOR BAR MAS PARTICIPATED IN DETERMINATION OF THE TIMING OF, PRICES AT, OR QUANTITIES OF THIS SUB-FUND OR ON CALCULATION OF THE EQUATION BY OR THE CONSIDERATION INTO WHICH THIS SUB-FUND OR OF THE SUB-FUND OR ANY OTHER PERSON OR ENTITY IN CONNECTION WITH THE ADMINISTRATICON, MARKETTICS OR OFFERING OF THIS SUB-FUND. OR THE GUALTOR OR THE MSCI PARTIES IS RE

Important information

This document is provided for information purposes only and does not constitute a recommendation, a solicitation, an offer, advice or an invitation to purchase or sell any units or shares of the fund (FCP), collective employee fund (FCPE), SICAV, SICAV sub-fund or SICAV investing primarily in real estate (SPPICAV) (collectively, "the Funds") described herein and should in no case be interpreted as such. This document is not a contract or commitment of any form. Information contained in this document may be altered without notice. The management company accepts no liability whatsoever, whether direct or indirect, that may arise from the use of information contained in this document. The information contained in this document is disclosed to you on a confidential basis and shall not be copied, reproduced, modified, translated or distributed without the prior written approval of the management company, to any third person or entity in any country or jurisdiction which would subject the management company or any of the funds, to any registration requirements within these jurisdictions or where it might be considered as unlawful. Not all of the funds are systematically registered in all jurisdictions of all investors. Investment involves risk. The past performances shown in this document, and simulations based on these, do not guarantee future results, nor are they reliable indicators of future performance. The value of an investment in units or shares of the funds may fluctuate according to market conditions and cause the value of an investment is compatible with the laws to which they are subject and the tax implications of such an investment prior to investing, and to familiarise themselves with the legal documents in force for each fund. Concerning mandates, this document is a part of the periodic statement of the management activities of your portfolio. Unless stated otherwise, the management company is the source of the data in this document is a part of the data in this document and related to the transaction

This document is designed exclusively for institutional, professional, qualified or sophisticated investors and distributors. It is not meant for the general public or private clients of any jurisdiction or those qualified as 'US Persons'. Approved investors in regard to the European Union are those which are defined as "Professional" investors in Directive 2004/39/EC of 21 April 2004 "MiFID" or, as the case may be, as defined under each local legislation and, insofar as the offer in Switzerland is concerned, "qualified investors" as set forth in the federal Law on Collective Investments (LPCC), the Ordinance on collective investments of 22 November 2006 (OPCC) and the FINMA 08/8 Circular regarding the legislation on collective investments of 20 November 2008. This document shall not, under any circumstance, be sent within the European Union to non "Professional" investors as defined by the MFI or under each local legislation, or in Switzerland to those investors which are not defined as "qualified investors" in the applicable law and regulations.

Certain information ©2021 MSCI ESG Research LLC. Reproduced by permission. Although Amundi information providers, including without limitation, MSCI ESG Research LLC and its affiliates (the "ESG Parties"), obtain information (the "Information") from sources they consider reliable, none of the ESG Parties warrants or guarantees the originality, accuracy and/or completeness, of any data herein and expressly disclaim all express or implied warranties, including those of merchantability and fitness for a particular purpose. The Information may only be used for your internal use, may not be reproduced or redisseminated in any form and may not be used as a basis for, or a component of, any financial instruments or products or indices. Further, none of the Information can in and of itself be used to determine which securities to buy or sell or when to buy or sell them. None of the ESG Parties shall have any liability for any errors or omissions in connection with any data herein, or any liability for any direct, indirect, special, punitive, consequential or any other damages (including lost profits) even if notified of the possibility of such damages.

