

FACTSHEET

Marketing
Communication

31/05/2025

BOND

Key Information (Source: Amundi)

Net Asset Value (NAV): 53.19 (EUR) NAV and AUM as of: 30/05/2025 Assets Under Management (AUM): 2,672.95 (million EUR)

ISIN code : **LU2037748774**Replication type : **Physical**

Benchmark:

100% BLOOMBERG MSCI EURO CORP ESG BBB+ SUSTAINABILITY SRI 0-3 YEAR INDEX

Objective and Investment Policy

The objective of this Sub-Fund is to track the performance of Bloomberg Barclays MSCI Euro Corporate ESG BBB+ Sustainability SRI 0-3 Year Index, and to minimize the tracking error between the net asset value of the Sub-Fund and the performance of the Index. The Sub-Fund aims to achieve a level of tracking error of the Sub-Fund and its index that will not normally exceed 1%.

The Index is a Total Return Index: the coupons paid by the index constituents are included in the index return.

Risk & Reward Profile (SRRI) (Source: Fund Admin)



Higher risk, potentially higher rewards

The SRRI represents the risk and return profile as presented in the Key Investor Information Document (KIID). The lowest category does not imply that there is no risk. The SRRI is not guaranteed and may change over time

Returns (Source: Fund Admin) - Past performance does not predict future returns

Performances from 05/09/2019 to 30/05/2025 (Source: Fund Admin)



Cumulative returns* (Source: Fund Admin)

Since	YTD 31/12/2024	1 month 30/04/2025	3 months 28/02/2025	1 year 31/05/2024	3 years 31/05/2022	5 years 29/05/2020	Since 05/09/2019
Portfolio	1.58%	0.32%	0.87%	4.91%	8.44%	7.70%	6.38%
Benchmark	1.64%	0.33%	0.92%	5.07%	9.16%	8.83%	7.51%
Spread	-0.06%	0.00%	-0.05%	-0.16%	-0.73%	-1.13%	-1.13%

Calendar year performance* (Source: Fund Admin)

	2024	2023	2022	2021	2020
Portfolio	4.31%	4.37%	-3.91%	-0.24%	0.51%
Benchmark	4.49%	4.66%	-3.68%	-0.05%	0.62%
Spread	-0.18%	-0.29%	-0.23%	-0.19%	-0.11%

* Source: Amundi. The above cover complete periods of 12 months for each calendar year. Past performance is no predictor of current and future results and does not guarantee future yield. Any losses or gains do not take into consideration any costs, commissions and fees incurred by the investor in the issue and buyout of the shares (e.g. taxes, brokerage fees or other commissions deducted by the financial intermediary). If performance is calculated in a currency other than the euro, any losses or gains generated can thereby be affected by exchange rate fluctuations (both upward and downward). The discrepancy accounts for the performance difference between the portfolio and the index.

Risk indicators (Source: Fund Admin)

	1 year	3 years	Inception to date *
Portfolio volatility	0.79%	1.37%	1.35%
Benchmark volatility	0.78%	1.37%	1.35%
Ex-post Tracking Error	0.03%	0.04%	0.05%
Sharpe ratio	2.22	-0.03	-0.09

* Volatility is a statistical indicator that measures an asset's variations around its average value. For example, market variations of +/- 1.5% per day correspond to a volatility of 25% per year. The higher the volatility, the higher the risk. The Tracking Error indicator measures the performance's difference between the fund and the benchmark









Portfolio Data (Source: Amundi)

Information (Source: Amundi)

Asset class : Bond Exposure : Europe

Benchmark index currency: EUR

Holdings: 1273

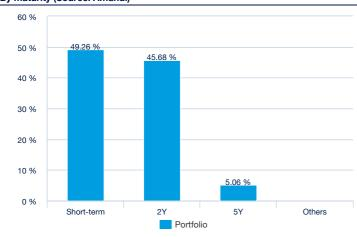
Portfolio Indicators (Source: Fund Admin)

	Portfolio
Modified duration ¹	1.46
Average rating ²	BBB+
Yield To Maturity	2.63%

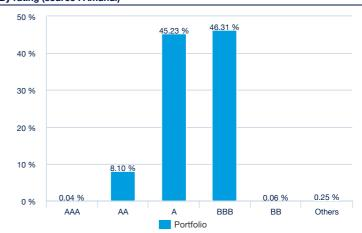
¹ Modified duration (in points) estimates a bond portfolio's percentage price change for 1% change in yield

Portfolio Breakdown (Source: Amundi)

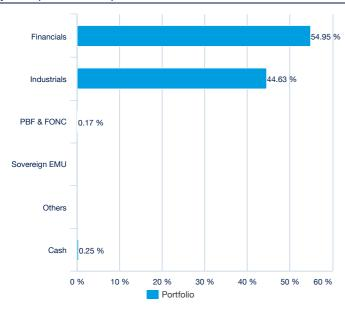
By maturity (Source: Amundi)



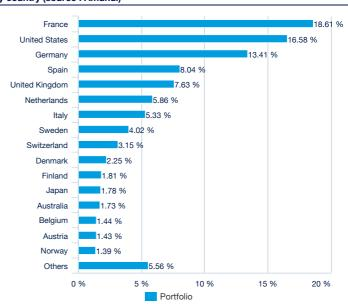
By rating (source : Amundi)



By issuer (Source: Amundi)



By country (source : Amundi)





change in yield
² Based on cash bonds and CDS but excludes other types of derivatives





Principal characteristics (Source : Amundi)

Fund structure	SICAV under Luxembourg law
UCITS compliant	UCITS
Management Company	Amundi Luxembourg SA
Administrator	CACEIS Bank, Luxembourg Branch
Custodian	CACEIS Bank, Luxembourg Branch
Independent auditor	PRICEWATERHOUSECOOPERS LUXEMBOURG
Share-class inception date	03/09/2019
Date of the first NAV	05/09/2019
Share-class reference currency	EUR
Classification	-
Type of shares	Accumulation
ISIN code	LU2037748774
Minimum investment to the secondary market	1 Share(s)
Frequency of NAV calculation	Daily
Management fees and other administrative or operating costs	0.12%
Minimum recommended investment period	18 Months
Fiscal year end	September
ISA and SIPP Eligible	Yes
UK Distrib/Report Status	Yes
Primary Market Maker	SGCIB

Listing data (source : Amundi)

Place	Hours	CCY	Mnemo	Bloomberg Ticker	Bloomberg iNAV	Reuters RIC	Reuters iNAV
Nyse Euronext Paris	9:05 - 17:35	EUR	ECRP3	ECRP3 FP	INRP3	ECRP3.PA	INRP3INAV.PA
Deutsche Börse	9:00 - 17:30	EUR	ECR3	ECR3 GY	INRP3	ECR3.DE	INRP3INAV.PA
Borsa Italiana	9:00 - 17:30	EUR	ECRP3	ECRP3 IM	INRP3	ECRP3.MI	INRP3INAV.PA

Contact

ETF Sales contact		ETF Capital Markets contact				
France & Luxembourg Germany & Austria	+33 (0)1 76 32 65 76 +49 (0) 800 111 1928	Téléphone Bloomberg IB Chat	+33 (0)1 76 32 19 93 Capital Markets Amundi ETF			
Italy	+39 02 0065 2965	· ·	Capital Markets Amundi HK ETF			
Switzerland (German)	+41 44 588 99 36	ETF Market Makers contact				
Switzerland (French) United Kingdom UNITED KINGDOM (Instit) Netherlands	+41 22 316 01 51 +44 (0) 20 7 074 9598 +44 (0) 800 260 5644 +31 20 794 04 79	SG CIB BNP Paribas	+33 (0)1 42 13 38 63 +44 (0) 207 595 1844			
Nordic countries	+46 8 5348 2271	Amundi contact				
Hong Kong Spain	+65 64 39 93 50 +34 914 36 72 45	Amundi ETF 90 bd Pasteur CS 21564 75 730 Paris Cedex 15 - France				

Facilities Agent Amundi (UK) Limited 41 Lothbury - London EC2R 7HF - United Kingdom

Hotline: +33 (0)1 76 32 47 74 info-etf@amundi.com







Index Providers

THE SUB-FUND IS NOT SPONSORED, ENDORSED, SOLD OR PROMOTED BY MSCI INC. ("MSCI"), ANY OF ITS AFFILIATES, ANY OF ITS INFORMATION PROVIDERS OR ANY THIRD PARTY INVOLVED IN, OR RELATED TO, COMPILING OR CREATING ANY MSCI INDEX (COLLECTIVELY, THE "MSCI PARTIES"). THE MSCI INDICES ARE THE EXCLUSIVE PROPERTY OF MSCI AND ARE SERVICE MARKS OF MSCI OR ITS AFFILIATES. THE MSCI INDICES HAVE BEEN LICENSED FOR USE FOR CERTAIN PURPOSES BY AMUNDI. NONE OF THE MSCI PARTIES MAKES ANY REPRESENTATION OR WARRANTY, EXPRESS OR IMPLIED, TO THE ISSUER OR OWNERS OF THIS SUB-FUND OR ANY OTHER PERSON OR ENTITY REGARDING THE ADVISABILITY OF INVESTING IN SUBFUNDS GENERALLY OR IN THIS PARTICULAR SUB-FUND OR THE ABILITY OF ANY MSCI INDEX TO TRACK CORRESPONDING STOCK MARKET PERFORMANCE. MSCI OR ITS AFFILIATES ARE THE LICENSORS OF CERTAIN TRADEMARKS, SERVICE MARKS AND THADE NAMES AND OF THE MSCI INDICES WHICH ARE DETERMINED, COMPOSED AND CALCULATED BY MSCI WITHOUT REGARD TO AMUNDI OR THIS SUB-FUND OR THIS SUB-FUND'S UNITHOLDERS OR ANY OTHER PERSON OR ENTITY. NONE OF THE MSCI PARTIES HAS ANY OBLIGATION TO TAKE THE NEEDS OF THE AMUNDI, THIS SUB-FUND'S UNITHOLDERS OR ANY OTHER PERSON OR ENTITY INTO CONSIDERATION IN DETERMINING, COMPOSING OR CALCULATING THE MSCI INDICES. NONE OF THE MSCI PARTIES IS RESPONSIBLE FOR OR HAS PARTICIPATED IN DETERMINATION OF THE THINING OF, PRICES AT, OR QUANTITIES OF THIS SUB-FUND TO BE ISSUED OR IN THE DETERMINATION OR CALCULATION OF THE EQUATION BY OR THE CONSIDERATION INTO WHICH THIS SUB-FUND IS REDEEMABLE. FURTHERMORE, NONE OF THE MSCI PARTIES HAS ANY OBLIGATION OR LIABILITY TO THE ISSUER OR OWNERS OF THIS SUB-FUND OR ANY OTHER PERSON OR ENTITY IN CONNECTION WITH THE ADMINISTRATION, MARKETING OR OFFERING OF THIS SUB-FUND. ALTHOUGH MSCI SHALL OBTAIN INFORMATION FOR INCLUSION IN OR FOR USE IN THE CALCULATION OF THE MSCI INDEX OR ANY BOLIGATION OR THE MSCI PARTIES WARRANTES OR GUARANTEES THE ORIGINALITY, ACCURACY AND/OR THE CONSIDERATION, MARKETING OR OFFERING OF THIS SUB-FUND, OR ANY OTHER PERSON OR ENTITY, FROM THE US

Important information

This document is provided for information purposes only and does not constitute a recommendation, a solicitation, an offer, advice or an invitation to purchase or sell any units or shares of the fund (FCP), collective employee fund (FCPE), SICAV, SICAV sub-fund or SICAV investing primarily in real estate (SPPICAV) (collectively, "the Funds") described herein and should in no case be interpreted as such. This document is not a contract or commitment of any form. Information contained in this document may be altered without notice. The management company accepts no liability whatsoever, whether direct or indirect, that may arise from the use of information contained in this document. The management company can in no way be held responsible for any decision or investment made on the basis of information contained in this document. The information contained in this document is disclosed to you on a confidential basis and shall not be copied, reproduced, modified, translated or distributed without the prior written approval of the management company, to any third person or entity in any country or jurisdiction which would subject the management company or any of the funds, to any registration requirements within these jurisdictions or where it might be considered as unlawful. Not all of the funds are systematically registered in all jurisdictions of all investors. Investment involves risk. The past performances shown in this document, and simulations based on these, do not guarantee future results, nor are they reliable indicators of future performance. The value of an investment in units or shares of the funds may fluctuate according to market conditions and cause the value of an investment to go up or down. As a result, fund investors may lose all or part of the capital originally invested. All potential investors in the funds are advised to ascertain whether such an investment is compatible with the laws to which they are subject and the tax implications of such an investment prior to investing, and to familiaris

This document is designed exclusively for institutional, professional, qualified or sophisticated investors and distributors. It is not meant for the general public or private clients of any jurisdiction or those qualified as 'US Persons'. Approved investors in regard to the European Union are those which are defined as "Professional" investors in Directive 2004/39/EC of 21 April 2004 "MiFID" or, as the case may be, as defined under each local legislation and, insofar as the offer in Switzerland is concerned, "qualified investors" as set forth in the federal Law on Collective Investments (LPCC), the Ordinance on collective investments of 22 November 2006 (OPCC) and the FINMA 08/8 Circular regarding the legislation on collective investments of 20 November 2008. This document shall not, under any circumstance, be sent within the European Union to non "Professional" investors as defined by the MFI or under each local legislation, or in Switzerland to those investors which are not defined as "qualified investors" in the applicable law and regulations.

