AMUNDI INDEX MSCI EUROPE UCITS ETF DR

EQUITY

Key Information (Source: Amundi)

Net Asset Value (NAV) : (A) 100.90 (EUR) (D) 69.31 (EUR) NAV and AUM as of : 30/06/2025 Assets Under Management (AUM) : 5,981.97 (million EUR) ISIN code : (A) LU1437015735 (D) LU1737652310 Replication type : Physical Benchmark : MSCI EUROPE

Objective and Investment Policy

The objective of this Sub-Fund is to track the performance of MSCI Europe Index (the "Index"), and to minimize the tracking error between the net asset value of the Sub-Fund and the performance of the Index.

The Sub-Fund aims to achieve a level of tracking error of the Sub-Fund and its index that will not normally exceed 1%.

Risk & Reward Profile (SRRI) (Source: Fund Admin)

FACTSHEET

Marketing

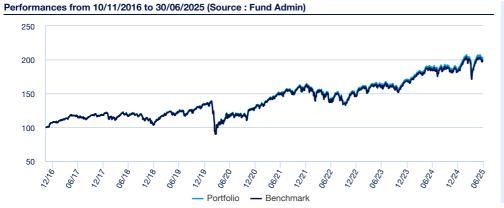
30/06/2025



Lower risk, potentially lower rewards Higher risk, potentially higher rewards

The SRRI represents the risk and return profile as presented in the Key Investor Information Document (KIID). The lowest category does not imply that there is no risk. The SRRI is not guaranteed and may change over time.

Returns (Source: Fund Admin) - Past performance does not predict future returns



Risk indicators (Source: Fund Admin)

	1 year 3 years	Inception to date *
Portfolio volatility	14.91% 13.48%	15.84%
Benchmark volatility	14.88% 13.43%	15.82%
Ex-post Tracking Error	0.12% 0.14%	0.11%
Sharpe ratio	0.39 0.77	0.50

* Volatility is a statistical indicator that measures an asset's variations around its average value. For example, market variations of +/- 1.5% per day correspond to a volatility of 25% per year. The higher the volatility, the higher the risk. The Tracking Error indicator measures the performance's difference between the fund and the benchmark

Cumulative returns* (Source: Fund Admin)

Since	YTD 31/12/2024	1 month 30/05/2025	3 months 31/03/2025	1 year 28/06/2024	3 years 30/06/2022	5 years 30/06/2020	Since 10/11/2016
Portfolio	8.76%	-1.30%	2.66%	8.36%	44.36%	73.44%	102.25%
Benchmark	8.55%	-1.30%	2.49%	8.08%	43.41%	71.49%	98.66%
Spread	0.21%	0.00%	0.16%	0.28%	0.94%	1.95%	3.59%

Calendar year performance* (Source: Fund Admin)

	2024	2023	2022	2021	2020	2019	2018	2017	2016	2015
Portfolio	8.79%	16.06%	-9.25%	25.41%	-3.16%	29.48%	-12.52%	10.71%	-	-
Benchmark	8.59%	15.83%	-9.49%	25.13%	-3.32%	29.12%	-12.70%	10.61%	-	-
Spread	0.20%	0.22%	0.25%	0.28%	0.16%	0.36%	0.17%	0.10%	-	-

* Source : Amundi. The above cover complete periods of 12 months for each calendar year. **Past performance is no predictor of current and future results and does not guarantee future yield**. Any losses or gains do not take into consideration any costs, commissions and fees incurred by the investor in the issue and buyout of the shares (e.g. taxes, brokerage fees or other commissions deducted by the financial intermediary). If performance is calculated in a currency other than the euro, any losses or gains generated can thereby be affected by exchange rate fluctuations (both upward and downward). The discrepancy accounts for the performance difference between the portfolio and the index.





amundietf.com

This material is solely for the attention of "professional" investors.

EQUITY

Meet the Team



Lionel Brafman Head of the Index & Multistrategies team



Isabelle Lafargue Head of Index & Multistrategies Management – Regional Funds



Quentin Berrou

Portfolio Manager

Index Data (Source : Amundi)

Description of the Index

The MSCI Europe Index comprises around 440 leading stocks from 15 European countries.

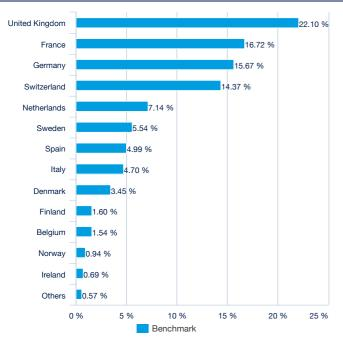
Breakdowns are those of the index.

Information (Source: Amundi)

Asset class : Equity Exposure : Europe

Holdings : 402

Geographical breakdown (for illustrative purposes only - Source: Amundi)

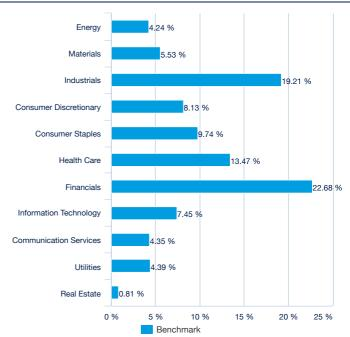


Top 10 benchmark holdings (source : Amundi)

	% of assets (Index)
SAP SE / XETRA	2.52%
ASML HOLDING NV	2.52%
NESTLE SA-REG	2.08%
ROCHE HLDG AG-GENUSS	1.84%
NOVARTIS AG-REG	1.83%
NOVO NORDISK A/S-B	1.77%
ASTRAZENECA GBP	1.74%
HSBC HOLDING PLC GBP	1.71%
SHELL PLC GBP	1.70%
SIEMENS AG-REG	1.59%
Total	19.29%

For illustrative purposes only and not a recommendation to buy or sell securities.

Benchmark Sector breakdown (for illustrative purposes only - Source : Amundi)





EQUITY

Principal characteristics (Source : Amundi)

Fund structure	SICAV under Luxembourg law
UCITS compliant	UCITS
Management Company	Amundi Luxembourg SA
Administrator	CACEIS Bank, Luxembourg Branch
Custodian	CACEIS Bank, Luxembourg Branch
Independent auditor	PRICEWATERHOUSECOOPERS LUXEMBOURG
Share-class inception date	29/06/2016
Date of the first NAV	10/11/2016
Share-class reference currency	EUR
Classification	-
Type of shares	(A) Accumulation (D) Distribution
ISIN code	(A) LU1437015735 (D) LU1737652310
Minimum investment to the secondary market	-
Frequency of NAV calculation	Daily
Management fees and other administrative or operating costs	0.12%
Minimum recommended investment period	5 years
Fiscal year end	September
ISA and SIPP Eligible	Yes
UK Distrib/Report Status	Yes
Primary Market Maker	BNP Paribas

Listing data (source : Amundi)

Place	Hours	CCY	Mnemo	Bloomberg Ticker	Bloomberg iNAV	Reuters RIC	Reuters iNAV
Nyse Euronext Paris	9:05 - 17:35	EUR	CEU2	CEU2 FP	ICEU2	CEU2.PA	ICEU2INAV.PA
London Stock Exchange	-	GBX	CEG2	CEG2 LN	-	CEG2.L	-
London Stock Exchange	8:00 - 16:30	USD	CEU2	CEU2 LN	-	AMCEU2.L	-
Borsa Italiana	9:00 - 17:30	EUR	CEU2	CEU2 IM	ICEU2	CEU2.MI	ICEU2INAV.PA
Nyse Euronext Amsterdam	9:05 - 17:35	USD	CEU2	CEU2 NA	IICEU2	CEU2.AS	IICEU2INAV.PA
BIVA	-	EUR	CEU2	CEU2N MM	-	-	-

Contact

ETF Sales contact

France & Luxembourg Germany & Austria Italy Switzerland (German) Switzerland (French) United Kingdom UNITED KINGDOM (Instit) Netherlands Nordic countries Hong Kong Spain

ETF Capital Markets contact +33 (0)1 76 32 19 93 Téléphone Bloomberg IB Chat Capital Markets Amundi ETF Capital Markets Amundi HK ETF ETF Market Makers contact **BNP** Paribas +33 (0)1 40 14 60 01 Kepler Cheuvreux +33 (0)1 53 65 35 25 Amundi contact Amundi ETF 90 bd Pasteur CS 21564 75 730 Paris Cedex 15 - France Hotline : +33 (0)1 76 32 47 74 info-etf@amundi.com **Facilities Agent** Amundi (UK) Limited 41 Lothbury - London EC2R 7HF - United Kingdom



EQUITY

Index Providers

THE SUB-FUND IS NOT SPONSORED, ENDORSED, SOLD OR PROMOTED BY MSCI INC. ('MSCI'), ANY OF ITS AFFILIATES, ANY OF ITS INFORMATION PROVIDERS OR ANY THIRD PARTY INVOLVED IN, OR RELATED TO, COMPILING OR CREATING ANY MSCI INDEX (COLLECTIVELY, THE 'MSCI PARTIES'). THE MSCI INDICES ARE THE EXCLUSIVE PROPERTY OF MSCI AND ARE SERVICE MARKS OF MSCI OR ITS AFFILIATES. THE MSCI INDICES HAVE BEEN LICENSED FOR USE FOR CERTAIN PURPOSES BY AMUNDI. NONE OF THE MSCI PARTIES'). THE MSCI PARTIES'). THE MSCI PARTIES'N. THE MSCI INDICES HAVE BEEN LICENSED FOR USE FOR CERTAIN PURPOSES BY AMUNDI. NONE OF THE MSCI PARTIES MAKES ANY REPRESENTATION OR WARRANTY, EXPRESS OR IMPLIED, TO THE ISSUER OR OWNERS OF THIS SUB-FUND OR ANY OTHER PERSON OR ENTITY REGARDING THE ADVISABILITY OF INVESTING IN SUBFUNDS GENERALLY OR IN THIS PARTICULAR SUB-FUND OR THE ABILITY OF ANY MSCI INDEX TO TRACK CORRESPONDING STOCK MARKET PERFORMANCE. MSCI OR ITS AFFILIATES ARE THE LICENSORS OF CERTAIN TRADEMARKS, SERVICE MARKS AND TADE NAMES AND OT THE MSCI PARTIES IS HERDING CONFOSED AND CALCULATED BY MSCI WITHOUT REGARD TO AMUNDI OR THIS SUB-FUND OR THIS SUB-FUND'S UNITHOLDERS OR ANY OTHER PERSON OR ENTITY INTOCONSIDERATION IN DETERMINING, COMPOSING OR CALCULATING THE MSCI PARTIES IS RESPONSIBLE FOR OR HAS PARTICIPATED IN DETERMINATION OF THE TIMINING, COMPOSING OR CALCULATING THE MSCI PARTIES IS RESPONSIBLE FOR OR HAS PARTICIPATED IN DETERMINATION OF THE TIMINING, COMPOSING OR CALCULATING THE MSCI PARTIES IN THE DETERMINATION OR CALCULATION BY OR THE CONSIDERATION INTO WHICH THIS SUB-FUND AS PARTICIPATED IN DETERMINATION OF THE TIMING OF, PRICES AT, OR QUANTITIES OF THIS SUB-FUND OF DITHE MSCI PARTIES IS RESPONSIBLE FOR BAR MAS PARTICIPATED IN DETERMINATION OF THE TIMING OF, PRICES AT, OR QUANTITIES OF THIS SUB-FUND OR ON CALCULATION OF THE EQUATION BY OR THE CONSIDERATION INTO WHICH THIS SUB-FUND OR OF THE SUB-FUND OR ANY OTHER PERSON OR ENTITY IN CONNECTION WITH THE ADMINISTRATICON, MARKET THAS ON QUBLIGATION OR LABILITY TO THE EQUATION BY OR THE CONSIDERATION IN

Important information

This document is provided for information purposes only and does not constitute a recommendation, a solicitation, an offer, advice or an invitation to purchase or sell any units or shares of the fund (FCP), collective employee fund (FCPE), SICAV, SICAV sub-fund or SICAV investing primarily in real estate (SPPICAV) (collectively, "the Funds") described herein and should in no case be interpreted as such. This document is not a contract or commitment of any form. Information contained in this document may be altered without notice. The management company accepts no liability whatsoever, whether direct or indirect, that may arise from the use of information contained in this document. The information contained in this document is disclosed to you on a confidential basis and shall not be copied, reproduced, modified, translated or distributed without the prior written approval of the management company, to any third person or entity in any country or jurisdiction which would subject the management company or any of the funds, to any registration requirements within these jurisdictions or where it might be considered as unlawful. Not all of the funds are systematically registered in all jurisdictions of all investors. Investment involves risk. The past performances shown in this document, and simulations based on these, do not guarantee future results, nor are they reliable indicators of future performance. The value of an investment in units or shares of the funds may fluctuate according to market conditions and cause the value of an investment is on part of the capital originally invested. All potential investors in the funds are advised to ascertain whether such an investment is compatible with the laws to which they are subject and the tax implications of such an investment prior to investing, and to familiarise themselves with the legal documents in force for each fund. Concerning mandates, this document is a part of the periodic statement of the management activities of your portfolio. Unless stated otherwise,

This document is designed exclusively for institutional, professional, qualified or sophisticated investors and distributors. It is not meant for the general public or private clients of any jurisdiction or those qualified as 'US Persons'. Approved investors in regard to the European Union are those which are defined as "Professional" investors in Directive 2004/39/EC of 21 April 2004 "MiFID" or, as the case may be, as defined under each local legislation and, insofar as the offer in Switzerland is concerned, "qualified investors" as set forth in the federal Law on Collective Investments (LPCC), the Ordinance on collective investments of 22 November 2006 (OPCC) and the FINMA 08/8 Circular regarding the legislation on collective investments of 20 November 2008. This document shall not, under any circumstance, be sent within the European Union to non "Professional" investors as defined by the MFI or under each local legislation, or in Switzerland to those investors which are not defined as "qualified investors" in the applicable law and regulations.

